SEDA: A SYSTEM FOR SEARCH, EXPLORATION, DISCOVERY AND ANALYSIS OF XML DATA

Andrey Balmin[†] Latha Colby[†] Emiran Curtmola* [†]IBM Almaden Research Center

Quanzhong Li[†] * UC San Diego

Fatma Özcan[†] Sharath Srinivas^A Zografoula Vagena[‡]

[‡]Microsoft Research

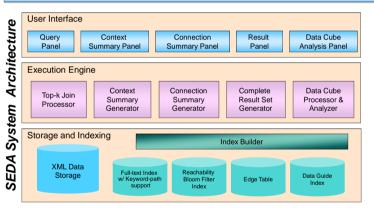
Problem


-Extracting meaningful insights from heterogeneous XML data collections

e.g. Find the average trade percentage amounts for import partners of United States

Challenges

- -No fixed schema (driven by schema integration and evolution)
- -Need to guery both XML structure and text, and do not exactly know the structural constraints
- -Need to compute analytics from semi-structured data (e.g., avg, min, max, count)
- -Need 100% precision and recall for meaningful analytics, but keyword query results are imprecise





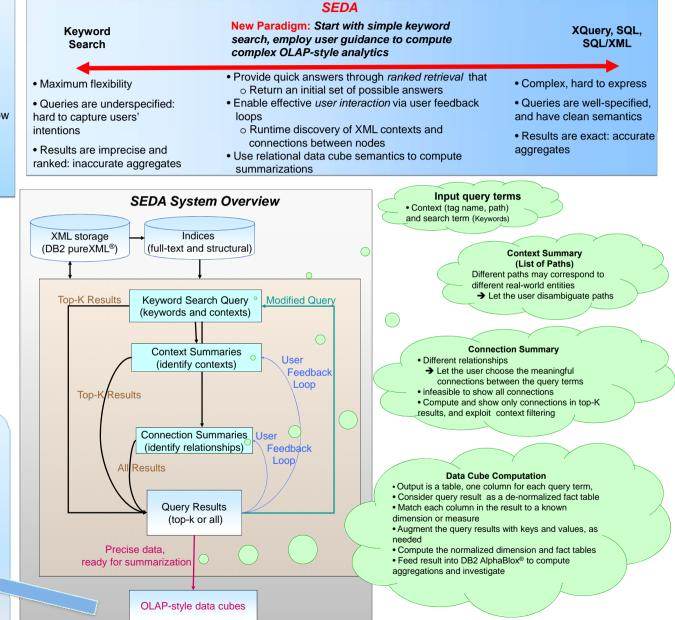
List of Facts Context List Name Contex Kev import-trade percent /county mport partners/ (/country, /country/year

/country/e

(/country, /country/year

id1	path1	id2	path2	id3	path3
n1	/country	n2	/country/economy/ import_partners	n3	/country/economy/ import_partners/ item/percentage
n4	/country	n5	/country/economy/ import_partners	n6	/country/economy/ import_partners/ item/percentage

Fact Table (for percentage) Countr Year Partner Country Trade Amount United State 2004 China 10.7 United State 13.8 United State 2005 China 10.3 United State 2005 Mavico 15 United State 2006 China 2006 China 16.9 4.6 United States 2007 China 2007 United States Mexico



VLDB 2008

GDP

